

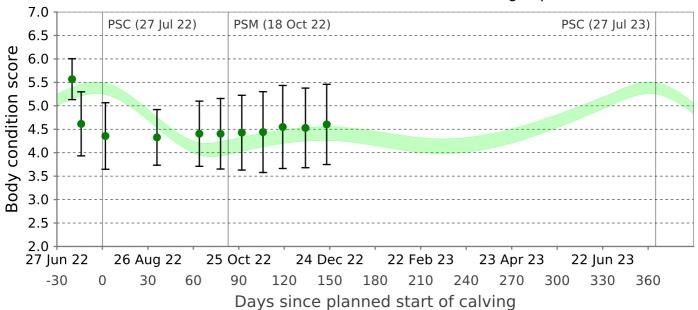
#### Report Date: 22 Dec 22

#### **Body Condition Score**

Animal group: 22.12.22 BCS whole herd

Planned start of Calving: 27 Jul 22

Denominator is limited to the scored cows within the group.



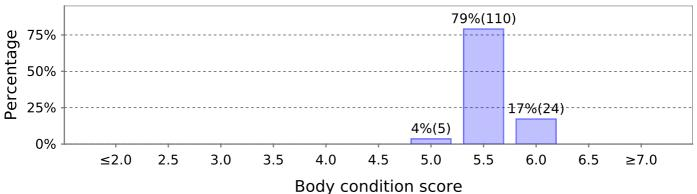
Optimal herd average (including heifers).

95% of animals lie within this range

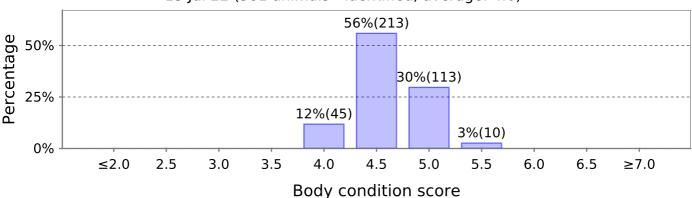




7 Jul 22 (139 animals - identified, average: 5.6)



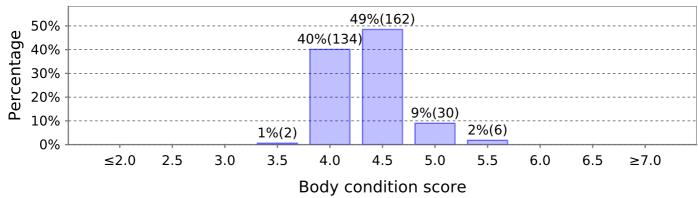
13 Jul 22 (381 animals - identified, average: 4.6)



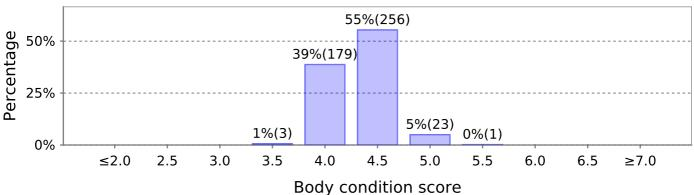


## **Body Condition Score**

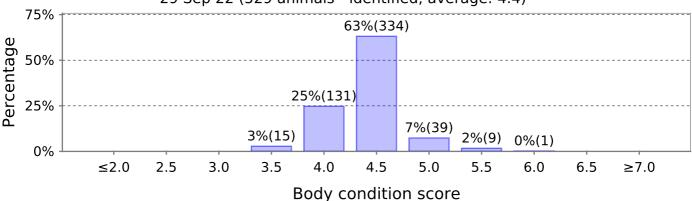
29 Jul 22 (334 animals - identified, average: 4.4)



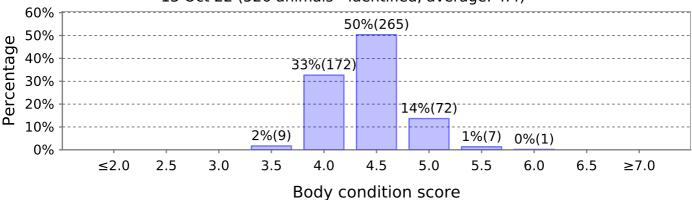
1 Sep 22 (462 animals - identified, average: 4.3)



29 Sep 22 (529 animals - identified, average: 4.4)



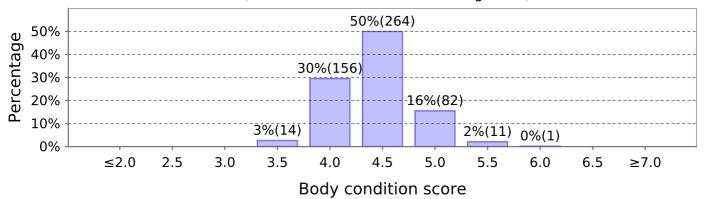
13 Oct 22 (526 animals - identified, average: 4.4)



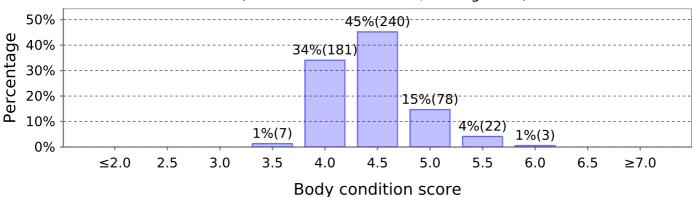


## **Body Condition Score**

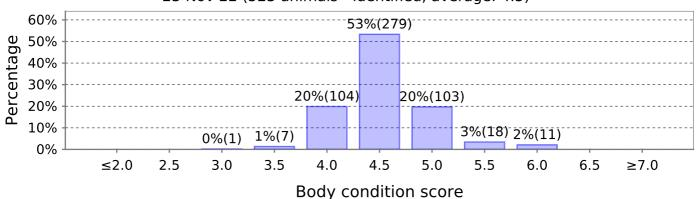
27 Oct 22 (528 animals - identified, average: 4.4)



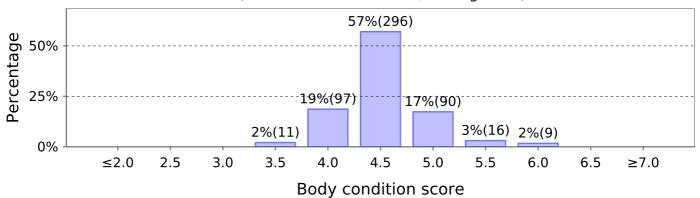
10 Nov 22 (531 animals - identified, average: 4.4)



23 Nov 22 (523 animals - identified, average: 4.5)



8 Dec 22 (519 animals - identified, average: 4.5)





# **Body Condition Score**

22 Dec 22 (532 animals - identified, average: 4.6)

